

S2U IP66 SERIES

Variable Frequency Drive

⑥ Bonfiglioli

We engineer dreams

VARIABLE FREQUENCY DRIVE:

THE IDEAL DRIVE FOR YOUR LEAN APPLICATION PROJECTS

Bonfiglioli S2U IP66 drives are designed to be fast to install.

Compact and cost effective, S2U IP66 is suitable for a wide range of machinery applications requiring extreme conditions such as dust, moisture and cleaning chemicals.

S2U IP66 range is made of 3 frame sizes and kW rating from 0.4 kW up to 18.5 kW.

The integrated Keypad makes setup and commission easier.

Thanks to its integrated PLC functions and Ladder language complying with standard IEC61131, S2U IP66 allows the machines to be customised.

Moreover, it can be easily integrated into any control architecture thanks to the built-in Modbus port and the wide range of standard communication configuration protocols available.

Easy Plug in of PC Vplus with S2U Manager is granted via the integrated RJ45 connector for high level commissioning.



MECHATRONICS THE CHALLENGE TO BUILD YOUR SUCCESS

Faster, better and cheaper - this is the new challenge for machine designers!

Increasing demands regarding the productivity of complex system machines, and thus more flexible machines which run at highest efficiency levels, now require new intelligent technical solutions that enhance future growth.

Bonfiglioli has implemented a detailed strategy to precisely achieve this objective!

Mechatronic Drives & Solutions division is born with the mission to improve profitability by acting as a reliable partner and a provider of energy-efficient solutions over the total lifecycle in the field of industrial automation.







TYPE OF APPLICATIONS

- High environment immunity
- · High braking ability without braking resistor
- · High torque at low speed
- · Heat sink designed for dusty environment



PACKAGING INDUSTRY



FANS, PUMPS AND MIXERS



TEXTILE MACHINES



MATERIALS HANDLING




WOOD PROCESSING



FOOD, BEVERAGE & TOBACCO

DESIGNATION

DESIGNATION



FEATURES

- Sensorless Vector and V/f control
- Motor Auto-tuning function
- Integrated braking transistor for all series
- RTU Modbus RS485 interface through RJ45
- 150% starting torque at 1 Hz
- Carrier frequency: 1~16 kHz
- Firemode
- · Accl.and Decel. Control: 4 S curve setting
- 16 preset speeds
- Buil-in PID controller
- Pulse train frequency reference
- Emergency stop function built-in complying with global standard
- Internal PLC functions with Ladder language
- 32 bit CPU
- Integrated EMC filter
- Torque compensation
- Slip compensation

FEATURES



	Features	Benefits
Performance	32 bit Processor with advanced IGBT power switching frequency.	Advanced and accurate sensorless vector control providing high starting torque at low speed.
Intelligence	Built-in PLC functions and PID controller.	Provide accurate control and regulation for frequency, Pressure, Air volume in applications such as HVAC without PLC Programing.
Robustness	IP66 degree protection version rating up to 18.5 kW	Suitable for harsh environment protecting machine from high Pressure water jets from any direction.
Reliability	Built-in EMC filter in compliance with IEC/EN61800-3	Lower electromagnetic interference allowing a safe machine environment.



200 V Class: Single phase

Model: S2U230S-Ⅲ F IP66	03	07	11	13			
Suitable motor capacity [kW]	0.4	0.75	1.5	2.2			
Rated output current [A]	3.1	4.5	7.5	10.5			
Rated capacity [KVA]	1.2	1.7	2.90	4.00			
Input voltage range [V]	Single Phase: 200~240 V, 50/60 Hz						
Allowable voltage fluctuation	+10%-15%						
Output voltage range [V]	Three phase: 0~240 V						
Input current [A]*	8.5	12	16	23.9			
Inverter net weight [kg]	1.65	1.65	2.5	2.5			
Allowable momentary power loss time [s]	2.0	2.0	2.0	2.0			
Enclosure IP20/NEMA1&IP66/NEMA4X							

^{*} The input current is calculated value at full rated output current.

400 V Class: Three phase

Model: S2U400T-── F IP66	07	11	13	18			
Suitable motor capacity [kW]	0.75	1.5	2.2	3.7			
Rated output current [A]	2.3	3.8	5.2	8.8			
Rated capacity [KVA]	1.7	2.9	4.0	6.7			
Input voltage range [V]	Three phase: 380~480 V, 50/60 Hz						
Allowable voltage fluctuation	+10%-15%						
Output voltage range [V]	Three phase: 0~480 V						
Input current [A]*	4.2	5.6	7.3	11.6			
Inverter net weight [kg]	1.7	1.7	2.5	2.5			
Allowable momentary power loss time [s]	2.0	2.0	2.0	2.0			
Enclosure		IP20/NEMA18	IP66/NEMA4X				

^{*} The input current is calculated value at full rated output current.

400 V Class: Three phase

Model: S2U400T-□ (F) IP66	19	21	23	25	27		
Suitable motor capacity [kW]	5.5	7.5	11	15	18.5		
Rated output current [A]	13.0	17.5	24	32	40		
Rated capacity [KVA]	9.9	13.3	19.1	24	30.5		
Input voltage range [V]	Three phase: 380~480 V, 50/60 HZ						
Allowable voltage fluctuation	+10%-15%						
Output voltage range [V]	Three phase: 0~480 V						
Input current [A]*	17	23	31	38	48		
Inverter net weight [kg]	6.7	6.7	6.7	13.7	13.7		
Allowable momentary power loss time [s]	2.0	2.0	2.0	2.0	2.0		
Enclosure		IP20/1	NEMA1&IP66/NE	MA4X			

^{*} The input current is calculated value at full rated output current.



IP66 / NEMA 4X Type

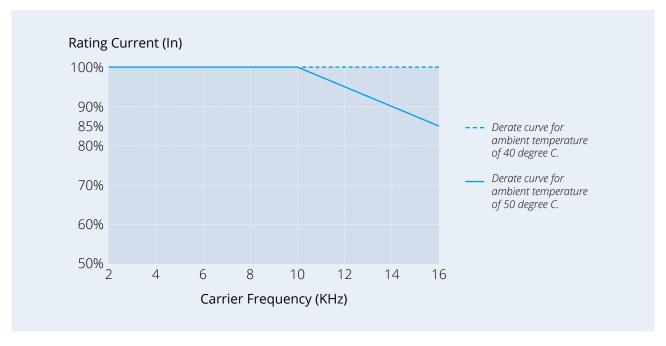
Model	Supply voltage (Vac)	(kW)	Filter	Switch	Frame Size
S2U230S-03 F IP66	4 1	0.4	V	V	1
S2U230S-07 F IP66	- 1 ph 200~240 V	0.75	V	V	1
S2U230S-11 F IP66	+10%-15% 50/60 Hz	1.5	V	V	2
S2U230S-13 F IP66	30/60 HZ	2.2	V	V	2
S2U400T-07 F IP66		0.75	V	V	1
S2U400T-11 F IP66		1.5	V	V	1
S2U400T-13 F IP66		2.2	V	V	2
S2U400T-18 F IP66	3 ph 380~480 V +10%-15%	3.7	V	V	2
S2U400T-19 F IP66		5.5	V	V	3
S2U400T-21 F IP66	50/60 Hz	7.5	V	V	3
S2U400T-23 F IP66		11	V	V	3
S2U400T-25 IP66		15	-	-	3
S2U400T-27 IP66		18.5	-	-	3

V: Built-in / - : None

De-rating curves

Curves below show the applicable output current de-rate due to setting of carrier frequency and the ambient operating temperatures of 40 and 50 degrees C.

Frame 1/2/3/4 (Single phase: 200 V: 0.4 ... 2.2 kW; Three phase: 400 V: 0.75 ... 18.5 kW)



CE conformity	The S2U frequency inverters meet the requirements of the low voltage directive 2006/95/EEC and DIN EN 61800-5-1.
EMC directive	For proper installation of the frequency inverter in order to meet the requirements of EN 61800-3, please comply with the installation instructions in these operating instructions.
Interference immunity	The S2U frequency inverters meet the requirements of EN 61800-3 for use in industrial environments.
UL Approval	The frequency inverters are also marked with the UL label according to UL508c, which proves that they also meet the requirements of the CSA Standard C22.2-No. 14.
Ambient temperature	Storage: -20 60 °C (-4 140 °F) Operation: -10 50 °C (14 122 °F) If several inverters are installed in the same Operator panel, ensure adequate spacing and provide the necessary cooling and ventilation for successful operation.
Environmental conditions	Operation: 3K3 (EN60721-3-3) Relative humidity: max 95%, no water condensation Notice prevention of inverter freezing up. (Compliance with IEC 60068-2-78).
Ingress protection rating	IP66
Shock resistance	1 G. (9.8 m/s²) for 20 Hz and below 0.6 G (5.88 m/s²) from 20 to 50 Hz (Compliance with IEC 60068-2-6)
Storage	Storage according to EN 50178 After one year of storage, connect the device to mains voltage for 60 minutes.

		I				
Control Mode		V/F Control, Vector Control				
	Output Frequency	0.01~599.00 Hz				
	Starting Torque	150% / 1 Hz (Vector)				
	Speed Control Range	1:50				
	Setting resolution	Digital input: 0.01 Hz Analog input: 0.06 Hz / 60 Hz				
Frequency		Keypad: Set directly with ▲ ▼ keys or the VR on the keypad				
	Setting	External Input Terminlas: Al1 (0/2~10 V), Al2 (0/4~20 mA) input Multifunction input up/down function(Group3)				
		Setting frequency by communication method.				
	Frequency limit	Lower and upper frequency limits 3 skip frequency settings.				
		Keypad run, stop button				
Run	Operation set	External terminals: Multi- operation-mode 2 / 3 wire selection Jog operation				
		Run signal by communication method.				
	V / F curve setting	18 fixed curves and one customized curve				
	Carrier frequency	1~16 kHz				
	Acceleration and deceleration control	2 off Acc / Dec time parameters. 4 off S curve parameters.				
Main	Multifunction input	29 functions (refer to description on group 3)				
Control Features	Multifunction output	21 functions (refer to description on group 3)				
	Multifunction analog output	5 functions (refer to description on group 4)				
	Main features	Overload Detection,16 preset speeds, Auto-run, Acc/Dec Switch (2 Stages), Main/Alt run Command select, Main/Alt Frequency Command select, PID control, torque boost, V/F start Frequency, Fault reset, Firemode.				

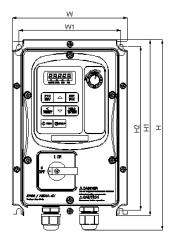


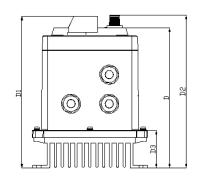
Display	LED	Display: parameter / parameter value / frequency / line speed / DC voltage / output voltage / output current / PID feedback / input and output terminal status / Heat sink temperature / Program Version / Fault Log.			
	LED Status Indicator	Run / Stop / Forward / Reverse ,and etc.			
	Overload Protection	The relays to protect the motor and the inverter. (150%/1min)			
	Over voltage	220 V: >410 V, 380 V: >820 V			
	Under Voltage	220 V: <190 V, 380 V: <380 V			
	Momentary Power Loss Restart	Inverter auto-restart after a momentary power loss.			
	Stall Prevention	Stall prevention for Acceleration/ Deceleration/ Operation.			
Protective	Short-circuit output terminal	Electronic Circuit Protection			
Functions	Grounding Fault	Electronic Circuit Protection			
	Other protection features	Protection for overheating of heat sink. The carrier frequency decreasing with the temperature function, fault output, reverse prohibit, prohibit for direct start after power up and error recovery, parameter lock up			
	All frames include brake	e transistor			
Communication control		Standard built-in RS485 communication (Modbus), One to one or One to many control.			



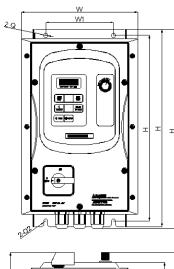
DIMENSIONS

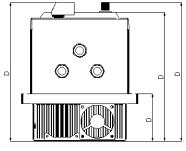
Frame 1 (Weight: 2.9 kg)





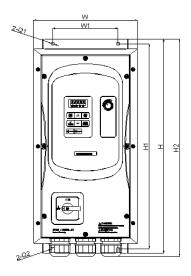
Frame 2 (Weight: 5.98 kg)

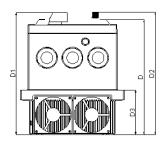




Frame 3

(Weight: 12.68 kg)





Frame	W	W1	Н	H1	H2	D	D1	D2	D3	Q1	Q2	Q3
[mm]												
1	150.8	133.3	248.7	230.2	214.2	183	200	200	49.5	5.4	5.4	10.6
2	198	115	337.9	335	315	218.4	235.2	235.2	79.8	7	7	5.98
3	222.8	140	466.3	460	440	246.6	266.5	263.5	96	7	7	12.68

OUR GLOBAL PRESENCE

Thanks to an international network of closely interconnected commercial and production sites, we can guarantee the same high standards of Bonfiglioli quality anywhere at any given time. We know that our direct presence in local markets is the key to long-lasting success, so our family includes 18 production sites, 23 commercial sites and more than 550 distributors around the world.

Our organization is always close by, offering complete and efficient solutions and supporting our customers with dedicated services, co-engineering and after-sales assistance.

18
PRODUCTION SITES

25
COMMERCIAL SITES



550
DISTRIBUTORS

~4,700
PEOPLE

AUSTRALIA

Bonfiglioli Transmission (Aust.) Pty Ltd

2, Cox Place Glendenning NSW 2761 Locked Bag 1000 Plumpton NSW 2761 Tel. +61 2 8811 8000



Bonfiglioli Redutores do Brasil Ltda

Av. Osvaldo Fregonezi, 171, cjs 31 e 44 CEP 09851-015 - São Bernardo do Campo São Paulo

Tel. +55 11 4344 2322



CHINA

Bonfiglioli Drives (Shanghai) Co. Ltd.

#68, Hui-Lian Road, QingPu District, 201707 Shanghai Tel. +86 21 6700 2000



Industry & Automation Solutions #568, Longpan Road, Jiading District, 201707 Shanghai



Bonfiglioli Trading (Shanghai) Co. Ltd.

Room 423, 4th Floor, #38, Yinglun Road, China (Shanghai) Pilot Free Trade Zone, Shanghai



Selcom Electronics (Shanghai) Co., Ltd

A7, No.5399, Waiqingsong Road, QingPu District,

201707 Shanghai Tel. +86 21 6010 8100



A24, No.5399, Waiqingsong Road, QingPu 201707 Shanghai

Tel. +86 21 6010 8100



Bonfiglioli Transmission S.A.S.

14 Rue Eugène Pottier Zone Industrielle de Moimont II 95670 Marly la Ville Tel. +33 1 34474510



GERMANY

Bonfiglioli Deutschland GmbH

Sperberweg 12 - 41468 Neuss Tel. +49 0 2131 2988 0



Bonfiglioli Vectron GmbH

Europark Fichtenhain B6 - 47807 Krefeld Tel. +49 0 2151 8396 0



O&K Antriebstechnik GmbH

Ruhrallee 8-12 - 45525 Hattingen Tel. +49 0 2324 2050 1



INDIA

Bonfiglioli Transmission Pvt. Ltd.

Mobility & Wind Industries AC 7 – 11, SIDCO Industrial Estate, Thirumudivakkam Kancheepuram - 600132 - Tamil Nadu Tel. +91 844 844 8649



Industry & Automation Solutions Survey No. 528/1, Perambakkam High Road

Mannur Village, Sriperumbudur Taluk Kancheepuram - 602 105 - Tamil Nadu Tel. +91 844 844 8649



Industry & Automation Solutions Plot No E-5/2, Badhalwadi Talegaon MIDC Phase II, Pune – 410 507 - Maharashtra Tel. +91 844 844 8649



Bonfiglioli Drive Systems Pvt. Ltd.

Industry & Automation Solutions No 50. Papparambakkam Road. Mannur Village, Sriperumbudur Taluk, Kancheepuram - 602105 - Tamil Nadu Tel. +91 844 844 8649



ITALY

Bonfiglioli Riduttori S.p.A.

Industry & Automation Solutions Via Cav. Clementino Bonfiglioli, 1 40012 Calderara di Reno Tel. +39 051 6473111



Industry & Automation Solutions Via Sandro Pertini, lotto 7b 20080 Carpiano Tel. +39 02985081



Industry & Automation Solutions Via Saliceto, 15 - 40010 Bentivoglio



Mobility & Wind Industries Via Enrico Mattei, 12 Z.I. Villa Selva 47122 Forlì

Tel. +39 0543 789111



Industry & Automation Solutions Via Unione, 49 - 38068 Rovereto Tel. +39 0464 443435/36



Selcom Group S.p.A.

Via Achille Grandi, 5 40013 Castel Maggiore (BO) Tel. +39 051 6387111



Via Marino Serenari, 18 40013 Castel Maggiore (BO) Tel. +39 051 6387111



Via Cadriano, 19 40057 Cadriano (BO) Tel. +39 051 6387111



NEW ZEALAND

Bonfiglioli Transmission (Aust.) Pty Ltd

88 Hastie Avenue, Mangere Bridge, 2022 Auckland PO Box 11795, Ellerslie Tel. +64 09 634 6441



SINGAPORE

Bonfiglioli South East Asia Pte Ltd

8 Boon Lay Way, #04-09, 8@ Tadehub 21, Singapore 609964 Tel. +65 6268 9869



SLOVAKIA

Bonfiglioli Slovakia s.r.o.

Robotnícka 2129 Považská Bystrica, 01701 Slovakia Tel. +421 42 430 75 64



SOUTH AFRICA

Bonfiglioli South Africa Pty Ltd.

55 Galaxy Avenue, Linbro Business Park, Sandton, Johannesburg 2090 South Africa Tel. +27 11 608 2030



SPAIN

Tecnotrans Bonfiglioli S.A

Avinguda del Ferrocarril, nº 14, Polígono Industrial Can Estapé 08755 Castellbisbal - Barcelona Tel. +34 93 447 84 00



TURKEY

Bonfiglioli Turkey Jsc

Atatürk Organize Sanayi Bölgesi, 10007 Sk. No. 30 Atatürk Organize Sanayi Bölgesi, 35620 Çiğli - Izmir Tel. +90 0 232 328 22 77



UNITED KINGDOM

Bonfiglioli UK Ltd.

Unit 1 Calver Quay, Calver Road, Winwick Warrington, Cheshire - WA2 8UD Tel. +44 1925 852667



Bonfiglioli USA Inc.

3541 Hargrave Drive Hebron, Kentucky 41048 Tel. +1 859 334 3333



VIETNAM

Bonfiglioli Vietnam Ltd.

Lot C-9D-CN My Phuoc Industrial Park 3 Ben Cat - Binh Duong Province Tel. +84 650 3577411















We have a relentless commitment to excellence, innovation & sustainability. Our team creates, distributes and services world-class power transmission & drive solutions to keep the world in motion.

HEADQUARTERS

Bonfiglioli S.p.A Via Cav. Clementino Bonfiglioli, 1 40012 Calderara di Reno - Bologna (Italy) Tel. +39 051 6473111









